







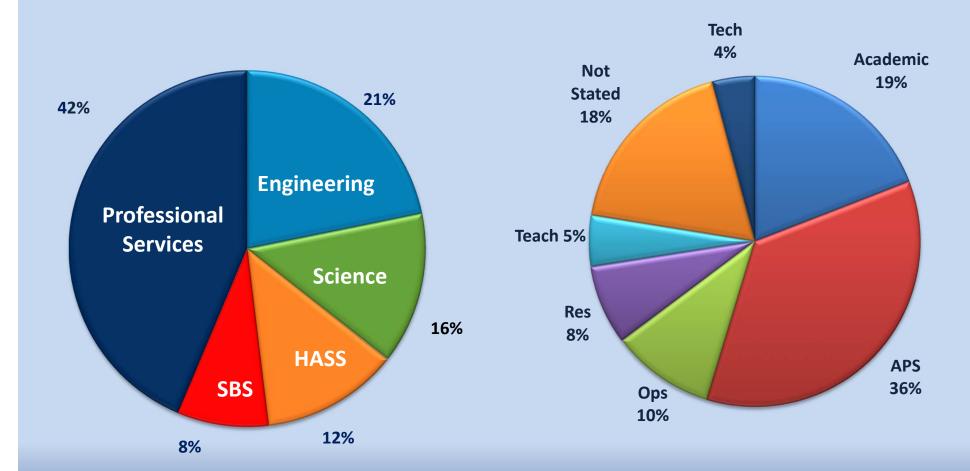


Survey Method

- Survey undertaken 2013 and 2016
- All University staff were invited to consider each Value and confirm if they strongly agreed, agreed, disagreed or strongly disagreed that it reflected their experience at Strathclyde.
- 2016 survey: two new questions on whether our Values were being successfully integrated within the University and within the respondents' Department/School.

Respondents by Area

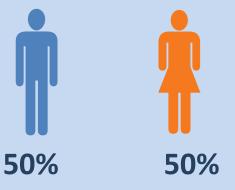
Respondents by Staff Category



Respondents' gender

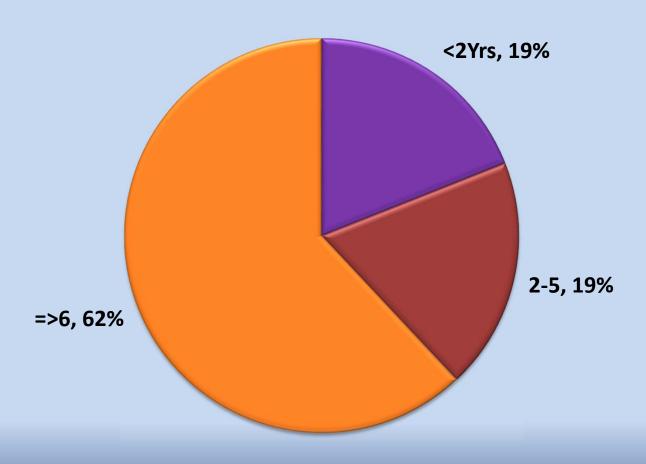
11%
Blank/Prefer
not to say

University gender balance



Respondents by Length of Service

(Where confirmed)

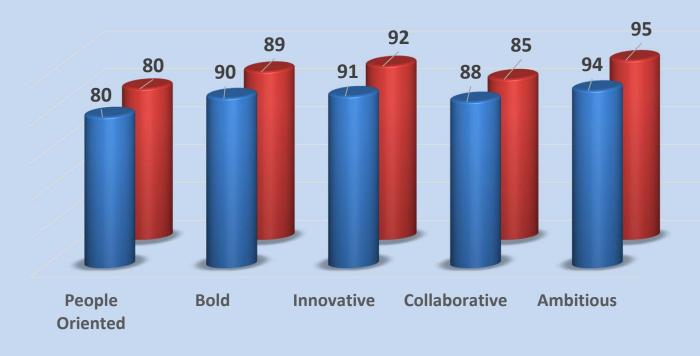


All Values 2016



■ Percentage who Strongly Agree/Agree

All Values 2013/2016



- **■** Percentage who Strongly Agree/Agree 2016
- **■** Percentage who Strongly Agree/Agree 2013

People Oriented Agree/Strongly Agree



■ Percentage who Agree/Strongly Agree

Ambitious Agree/Strongly Agree



Innovative Agree/Strongly Agree



Collaborative Agree/Strongly Agree



Bold Agree/Strongly Agree

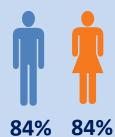


Gender Agree/Strongly Agree

Bold

92% 93%

People Oriented



Collaborative



91% 91%

Innovative



Ambitious



Successful Integration of Values

