How to Apply for Accommodation with Strathclyde University.

Step 1

To apply please go to - https://strath.starrezhousing.com/StarRezPortalX

To find out more information about Strathclyde University accommodation please visit - https://www.strath.ac.uk/studywithus/accommodation/

Step 2 (If applicable)

Important: If you have never logged into the accommodation portal before you will need to activate your portal first.

To activate your portal click - "Activate your accommodation portal here"

Welcome to the University of Strathclyde Accommodation Portal

If you have applied to study at the University of Strathclyde and currently hold an unconditional, or conditional offer of study you can apply for University accommodation.

Please log in to the portal to make or manage your application, respond to an offer, complete your induction and make check-in appointments.



Not logged in before?

 $If you have \textbf{not} \ logged \ in \ to \ the \ accommodation \ portal \ before \ please \ register \ for \ the \ portal \ first \ using \ the \ link \ below.$

New students/applicants

<u>Activate your accommodation portal here</u>

To activate your accommodation portal and make an application you'll need to provide information for us to find your student record. You will be asked to provide your last name, date of birth and contact email address exactly as you provided for your application to The University of Strathclyde.

Once you have **registered** you will need to log in via SSO (see existing students below) and after you are registered all correspondence (including offer notification) will be via your University of Strathchyde email address **not** your personal email.

Existing students/newly registered students

Please use SSO (single sign on) to log in using your university email address and password. Important: Once you are registered all correspondence relating to your accommodation application, including offers, will be via your University of Strathclyde email address not your personal email.

Non-University student/applicant

Please contact the Accommodation team with your enquiry student.accommodation@strath.ac.uk

Then in the "Activate Accommodation Portal" page input your Last Name, Date of Birth & email address.

Important: You need to use the same email address you used to apply to university.

Activate Accommodation Portal If you have an offer of study from the University of Strathclyde you are eligible to make an application for student accommodation. To activate your Accommodation Portal log in and allow you to apply please provide the information below and we will match you with our application records. Last Name: Date of Birth: Email address used for your application to study: Submit

Once you have submitted this information, if there is a match on our system you will receive an email with activation instructions. If the information you entered does not match with any records on our system you will NOT receive and email.

If you do NOT receive and email or have any other issues with activating your portal, please contact – student.accommodation@strath.ac.uk

Step 3

Login to your accommodation portal using your username and password or if you are a registered university student using Single Sign On (SSO).

Welcome to the University of Strathclyde Accommodation Portal

If you have applied to study at the University of Strathclyde and currently hold an unconditional, or conditional offer of study you can apply for University accommodation.

Please log in to the portal to make or manage your application, respond to an offer, complete your induction and make check-in appointments.



Login

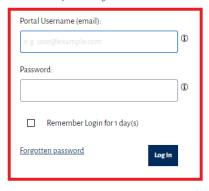
 $If you have a \ University of \ Strathcly deemail \ address \ and \ password \ please \ use \ this \ to \ log \ in \ to \ the \ Accommodation \ portal \ below.$

You will need to log in using your Strathclyde email address and password once you have completed registration. Once registered, all correspondence regarding your accommodation application will be via your university email and not your personal email address.



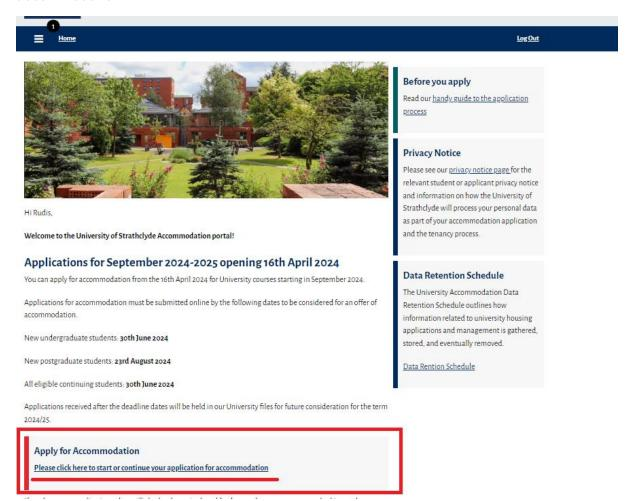
If you do not have a University of Strathclyde email address please use the credentials that you used to activate/register for the Accommodation Portal to log in below.

Non-Strathclyde email log in



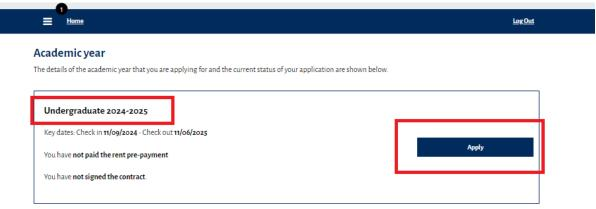
Step 4

Once you have logged in look for "Apply for Accommodation" or "Your Accommodation Application" and click "Please click here to start or continue your application for accommodation"



Step 5

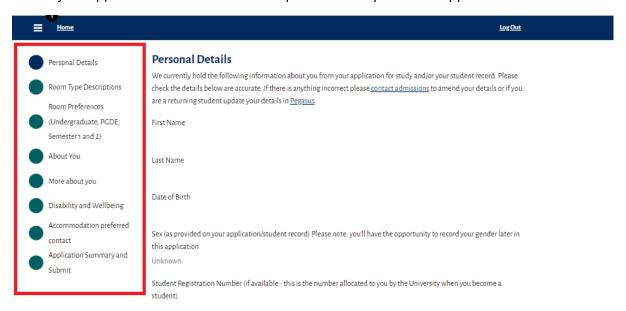
You should now see all the terms you are able to make an application for. Click "Apply" for the term you would like to apply for.



If the information shown above is not what you expect please contact accommodation services student accommodation@strath.ac.uk

Step 6

Fill out your application with information required in each part of the application and submit.



Important: there will be some information you will not be able to change. If any of this information is wrong, please contact – student.accommodation@strath.ac.uk

Once you have submitted your application you will receive an email confirmation for your application.

If you have any issues at all during or after the application process, please contact – student.accommodation@strath.ac.uk